



# REASONED JOINT STATEMENT: STADA RECOMMENDS THE ACCEPTANCE OF THE TAKEOVER OFFER SUBMITTED BY BAIN CAPITAL / CINVEN (1/2)

The Executive Board and Supervisory Board have carefully reviewed the takeover offer submitted by Bain Capital / Cinven and published their Reasoned Joint Statement on May 11, 2017.

#### Consideration

A total consideration of Euro 66.00 per STADA share is appropriate

- Significant premium on relevant share prices
  - 13.3% on the last share price before the announcement (April 7, 2017)
  - 48.9% on the last share price that was possibly unaffected by concrete takeover speculation (December 9, 2016)
- The implicit EBITDA multiple of 12.3x EV / EBITDA 2017E is significantly higher than STADA's historic average multiples (last 12 months: 10.2x; last 3 years: 8.7x)
- This assessment is supported by Fairness Opinions from Deutsche Bank, Evercore and Perella Weinberg Partners.

Note: We refer readers to the published version of the Reasoned Joint Statement of the Executive Board and the Supervisory Board (https://www.stada.com/investor-relations/takeover-offer.html) for detailed information on the assessment of the consideration and the derivation of the individual premiums and multiples shown here as well as the intentions of the bidder.



# REASONED JOINT STATEMENT: STADA RECOMMENDS THE ACCEPTANCE OF THE TAKEOVER OFFER SUBMITTED BY BAIN CAPITAL / CINVEN (2/2)

# The Executive Board and Supervisory Board support the intentions of the bidder expressed in the offer document

- Measures and targets correspond to the commitments agreed in the Investment Agreement
  - Strengthen the business of the STADA Group
  - Generate growth
  - Support management in implementing its strategy
- The commitments made by the bidder with respect to the employees are particularly important to the Executive Board and Supervisory Board
  - There will be no staff reduction measures Group-wide for the next four years beyond the staff cuts planned by the Executive Board.
  - Furthermore: The bidder will refrain in full from business-related layoffs of industrial employees in Germany until January 1, 2020

# The Executive Board and Supervisory Board each recommend that STADA shareholders accept the takeover offer

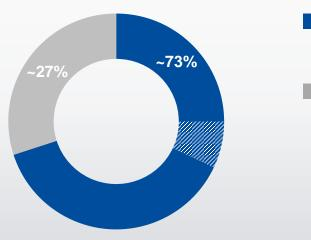
Note: We refer readers to the published version of the Reasoned Joint Statement of the Executive Board and the Supervisory Board (https://www.stada.com/investor-relations/takeover-offer.html) for detailed information on the assessment of the consideration and the derivation of the individual premiums and multiples shown here as well as the intentions of the bidder.

Intentions

STADA Corporate Presentation • May 11, 2017



# **CURRENT SHAREHOLDER STRUCTURE**



- Institutional Investors
  - thereof ~ 12% Index Investors
- Retail Investors

STADA Corporate Presentation • May 11, 2017



## Q1/2017: STRONG START INTO THE YEAR

#### **Group sales & earnings**

Increase in all key earnings figures – reported and adjusted

#### **Generics**

- Continued growth in sales and earnings
- Particularly strong acq. based growth in Serbia
- Further adjusted segment margin improvement (up 60bps)

#### **Branded products**

- o Double-digit sales growth
- Particularly strong growth in Russia
- Significant increase in segment earnings

#### **Cash flow**

 Operating cash flow, free cash flow and free cash flow adjusted significantly improved

#### **Leverage**

- Net debt further reduced
- Leverage now at 2.5 (December 31, 2016: 2.8)

#### **Strong pipeline**

 186 product introductions in Q1 (branded and generics)



# **GENERICS**KEY HIGHLIGHTS

- Strong growth in Serbia based on first-time consolidation effect of a wholesaler and change in distribution model (direct sales)
- Reorganization of STADApharm and cell pharm in Germany expected to be completed in July



Generics business remains attractive core business

Key product launches in Q1/2017: Rupatadin, Olmesartan, Bimatoprost, Perindopril/Erbumine/Amlodipin and Olmesartan/HCT



# **BRANDED PRODUCTS**KEY HIGHLIGHTS

- Strong sales in Russia due to positive price and volume effects
- Good growth of established brands and numerous launches (internationalization of brands) incl. Fultium in Belgium and Portugal, Ombe drink (Lactoflora) in Austria, Flexitol in France, Daosin in Spain



Reorganization of STADA GmbH and STADAvita in Germany expected to be completed in July



# **FINANCIAL OVERVIEW**

#### **Group results**

€m	Q1/2017	Q1/2016	Δ
Sales	566.3	497.1	+14%
Sales (adj.) <sup>1</sup>	538.4	496.7	+8%
EBITDA	108.6	85.2	+27%
EBITDA (adj.) <sup>2</sup>	108.5	92.1	+18%
Financial result	-9.6	-12.6	+23%
Income taxes	15.2	11.8	+28%
Net Income	49.2	29.6	+66%
Net Income (adj.) <sup>2</sup>	53.3	40.1	+33%

Note: In connection with planned capital market transactions by the bidders as part of the takeover offer, the figures for the first quarter of 2017 are the subject of an external review, the result of which was not yet available at the time of publication.

<sup>1)</sup> Adjusted for currency and portfolio effects. 2) Adjusted for special items.



# **GENERICS**

## **Segment results**

€m	Q1/2017	Q1/2016	Δ
Sales	325.9	307.2	+6%
Sales (adj.) <sup>1</sup>	311.6	306.8	+2%
EBITDA (adj.) <sup>2</sup>	69.4	63.6	+9%
Margin (adj.) <sup>2</sup>	21.3	20.7	+60bps

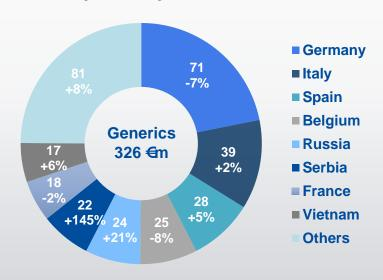


## **GENERICS**

#### **Q1** segment sales

- Germany: lower sales reflect selected tender approach and stronger focus on profitability
- Russia: decrease in adjusted numbers due to termination of contract manufacturing of one product
- Serbia: strong increase due to first-time consolidation effect of a wholesaler and increased focus on direct sales
- **Belgium:** slight decrease due to lower order volumes in March

#### Sales by country Q1/2017 in €m





# **BRANDED PRODUCTS**

## **Segment results**

€m	Q1/2017	Q1/2016	Δ
Sales	240.4	189.8	+27%
Sales (adj.) <sup>1</sup>	226.8	189.8	+19%
EBITDA (adj.) <sup>2</sup>	57.0	48.2	+18%
Margin (adj.) <sup>2</sup>	23.7	25.4	-140bps

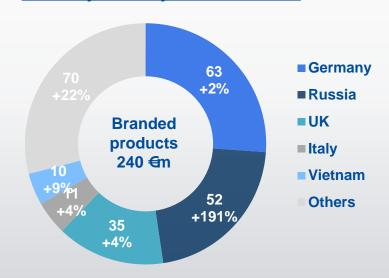


#### **BRANDED PRODUCTS**

#### **Q1 segment sales**

- Germany: growth mainly due to new product launches and price increases for major products
- Russia: strong growth due to increased volume effects
- With the season and nice growth of established and recently acquired brands

#### Sales by country Q1/2017 in €m





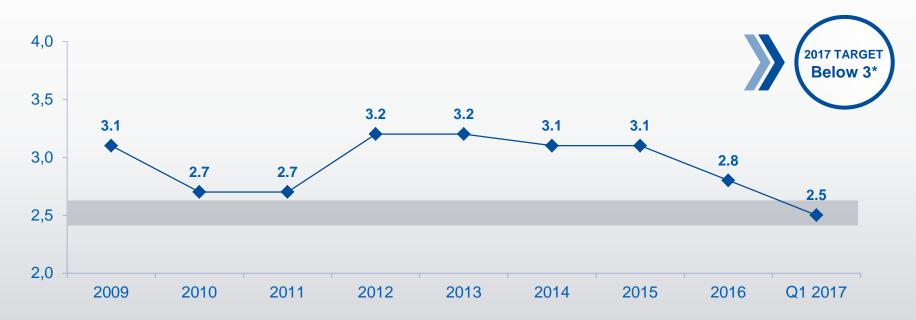
# **CASH FLOW DEVELOPMENT**

€m	Q1/2017	Q1/2016	Δ
Operating cash flow	59.5	47.2	+26%
Capex (maintenance and other minor investments net of disposals)	-20.1	-27.2	
Free cash flow (adj.)¹ (before dividends)	39.4	20.0	+96%
Acquisitions net of disposals	-13.9	-14.1	
Free cash flow (before dividends)	25.5	5.9	+328%

<sup>1)</sup> Adjusted for significant investments, acquisitions and disposals. STADA Corporate Presentation • May 11, 2017



# **NET DEBT/EBITDA (ADJ.)**



Net debt improved by 23.4 €m to 1,094.8 €m (December 31, 2016: 1,118.2 €m)

<sup>\*</sup> Before acquisitions and potential takeover.



# **GROUP GUIDANCE 2017 CONFIRMED**

I	a	r	g	e	t

	<u>rai got</u>
Sales adj. <sup>1</sup>	€2,280 - 2,350m
EBITDA adj. <sup>2</sup>	€430 - 450m
Net income adj. <sup>2</sup>	€195 - 205m





# **APPENDIX**

STADA Corporate Presentation • May 11, 2017



## FINANCING STRUCTURE

#### Remaining terms of financial liabilities as of March 31, 2017 in €m



- Net debt/adj.<sup>1</sup> EBITDA: 2.5 (1-3/2016: 3.3)<sup>2)</sup>
- Cash and cash equivalents: 334.5 €m (December 31, 2016: 352.6 €m)
- Access to firmly committed credit lines from banking partners for many years

<sup>1)</sup> Adjusted for special items.

<sup>2)</sup> Linear extrapolation of the adjusted EBITDA of the reporting period on a full year basis.



# **RECONCILIATION Q1/2017**

in € million <sup>1</sup>	Q1/2017 reported	Impairments / write-ups on fixed assets	Effects from purchase price allocations and product acquisitions <sup>2</sup>	Q1/2017 adjusted
EBITDA	108.6	-	-0.1	108.5
Balance from depreciation/amortization and impairments/write-ups on intangible assets (including goodwill), property, plant and equipment and financial assets	30.9	-0.7	-4.6	25.6
Financial income and expenses	-10.9	-	-	-10.9
Income taxes	15.1	0.3	0.7	16.1
Result distributable to non-controlling shareholders	2.5	-	0.1	2.6
Result distributable to shareholders of STADA Arzneimittel AG (net income)	49.2	0.4	3.7	53.3

As a result of the presentation in € million, deviations due to rounding may occur in the tables.
 Relates to additional scheduled depreciation and other measurement effects due to purchase price allocations as well as significant product acquisitions taking financial year 2013 as basis.



#### FINANCIAL CALENDAR / CONTACT

#### **Financial Calender 2017**

August 3, 2017 Publication of the first six months of 2017 results

August 30, 2017 Annual General Meeting 2017

November 9, 2017 Publication of the first nine months of 2017 results

Please note that these dates could be subject to change.

#### **Contact**

Vice President Investor Relations Leslie Isabelle Iltgen 61118 Bad Vilbel, Germany

Telephone: +49 (0) 6101 603-173

Fax: +49 (0) 6101 603-215 E-mail: leslie.iltgen@stada.de



## **DISCLAIMER AND NOTES**

This STADA Arzneimittel AG (hereinafter "STADA") presentation is intended for information only. It is not intended as or provided in connection with an offer or solicitation for the purchase or sale of any security in any jurisdiction. STADA shall not have any liability arising from the use of this document or its content or otherwise arising in connection with this document. STADA accepts no responsibility for and makes no representation, warranty or guarantee whatsoever in respect of correctness, currentness, accuracy and completeness of the information or opinions contained therein. This document may not be reproduced, distributed or published in whole or in part without the express written consent of STADA.

STADA's performance indicators are partly influenced by special items. Disclosure of key figures adjusted for these effects (so called "pro forma" key figures) by STADA is only to provide a supplement to the recorded IFRS key figures for a transparent comparison to a relevant period from the previous year.

This presentation contains certain forward looking statements regarding future events that are based on the current expectations, estimates and forecasts on the part of the company management of STADA as well as other currently available information. They imply various known and unknown risks and uncertainties, which may result in actual earnings, the business, financial and earnings situation, growth or performance to be materially different from the estimates expressed or implied in the forward-looking statements. Statements with respect to the future are characterized by the use of words such as "expect", "intend", "plan", "anticipate", "believe", "estimate" and similar terms. STADA may, where appropriate, also make forward-looking statements in other reports, in presentations, in material delivered to shareholders, in press releases and in investor news. Furthermore, our representatives may from time to time make forward-looking statements verbally. STADA is of the opinion that the expectations reflected in forward-looking statements are appropriate; however, it cannot guarantee that these expectations will actually materialize. Risk factors include in particular: The influence of regulation of the pharmaceutical industry; the difficulty in making predictions concerning approvals by the regulatory authorities and other supervisory agencies; the regulatory environment and changes in the health-care policy and in the health care system of various countries; acceptance of and demand for new drugs and new therapies; the results of clinical studies; the influence of competitive products and prices; the availability and costs of the active ingredients used in the production of pharmaceutical products; uncertainty concerning market acceptance when innovative products are introduced, presently being sold or under development; the effect of changes in the customer structure; dependence on strategic alliances; exchange rate and interest rate fluctuations, operating results, as well as other factors detailed in the an

The Executive Board of STADA Arzneimittel AG Dr. M. Wiedenfels (Chairman), H. Kraft, Dr. B. Piening